K-LiTE

Sudo represents a perfect combination of sleek and aesthetic fixtures designed to provide uniform illumination for low mounting heights where guidance and security lighting is required. Sustainable LED technology offers durability and optimal light output with low power consumption.

Product Description

- Luminaire made of pressure die cast aluminium alloy of high corrosion resistance and non corrosive A2 stainless steel fasteners.
- Non yellowing UV stabilized clear acrylic diffuser.
- Silicone gasket.
- ABS plastic installation housing for preparing the recess opening in wall / stairs for flush mounting.
- Cable entries for through-wiring of mains supply cable.
- Integral constant current power supply
- CRI (Ra) : ≥80 (>90 On Request)
- Prewired with LED driver and suitable for operating on 240V, 50Hz single phase ac supply.
- Ordering guide : KL-2761-CCT (Colour Temperature)
- Available CCT : 2700K, 3000K, 4000K, 5700K



Product Benefits

- High visual comfort
- High luminous efficiency at reduced wattage.
- A sleek and minimalist shape provides distinctive lighting effects for pathway.

Areas of Application


Staircase, Patios, Walkways, Passages, Porches, Entrance & Exits for both Interior & Exterior applications.

Available Finish

Pure polyester powder coated RAL 9004 Signal black RAL 9007 Grey aluminium RAL 7016 Anthracite grey Graphite grey

Accessory Recess installation mounting sleeve included.





K-Lite

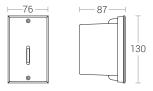
Sudo Mini - Slot






Technical Specifications

| General | | Light Source | |
|---|--|---|--|
| ID System Wattage Driver Integral Operating Voltage Operating Temperature | : 2761 : 3W LED : Constant Current : 100-277Vac :-15°C~+50°C | Light Source CRI (Ra) LED Colour Temperature | : NICHIA : ≥80 (>90 - On Request) : 2700K / 3000K / 4000K 5700K |
| | | Driver | |
| Physical Body Diffuser Gasket Mounting Sleeve Mounting COD (mm) | : Die-Cast Aluminium : Clear Acrylic : Silicone : ABS Plastic : Wall - Recess : 70 x 83 x 124 | Power Supply Input Voltage Frequency Power Factor THD Surge Protection | : Integral : 230-240Vac : 50-60 Hz : ≥0.9 : <10% : 2KV |
| Finish | Powder coated RAL 9004 Signal black RAL 9007 Grey aluminium RAL 7016 Anthracite grey Graphite grey | Optical Performance Light Distribution | : Blade |





Light Distribution



Note:

• Recessed Pathway / Staircase light.

Recommended installation height : 150-250 mm

Recommended spacing : Alternate Tread

Note : It is our constant endeavor to upgrade the performance of our products. For the latest technical information, IES files and product updates please refer to the website at www.klite.in